

Tazewell County Highway Department

AUTHORIZATION TO BID FORM

Addenda will be published to our Bid Letting page in the same manner as the plans and specifications. It is the sole responsibility of the plan holders to periodically check the website for plan addenda.

ALL BIDDERS PLANNING TO PLACE A BID MUST FILL OUT THIS FORM TO BE AUTHORIZED TO BID.

- This form must be completed, signed and either faxed to (309) 925-5533 or emailed to jsciortino@tazewell-il.gov.
- Failure to submit this completed form will result in the bid not being accepted.
- Contractors may verify we have received their Authorization to Bid form by checking the **Plan Holders List** found under the corresponding letting date.
- If an email address is provided, a Notice of Addenda will be sent when updates are available.
- Bid results are typically posted by noon on the day of the letting and are preliminary until approved by the County Board on the last Wednesday of the month.

Company Name:	
Address:	
Phone:	
Fax:	
Email:	
Bid Letting Date:	

Projects Intending to Bid on:

Section Number:	Description:



Local Public Agency Formal Contract Proposal

e
_ '
M
ls

Note: All proposal documents, including Proposal Guaranty Checks or Proposal Bid Bonds, should be stapled together to prevent loss when bids are processed.

Local Public Agency	County	Section Number	Route(s) (Street/Road Name)
Washington Road District	Tazewell	23-19000-01-GM(N-MFT	TR 7 Dutch Lane

	NOTICE TO BIDDERS		
Sealed proposals for the project de	escribed below will be received at the office of th	ne Tazewell County Engin	eer
	_	Name of Of	fice
21308 Illinois Route 9	Tremont, Illinois 61568	until 1:30 PM	on 04/13/23
	Address	Time	Date
Sealed proposals will be opened a	nd read publicly at the office of the Tazewell	County Engineer	
	·	Name of Office	
21308 Illinois Route 9	Tremont, Illinois 61568	_{at} 1:30 PM	on 04/13/23
	Address	Time	Date

DESCRIPTION OF WORK

Project Length

TR 7 Dutch Lane (Dee-Mack Rd west to North Main St.)	15,420 LF
Proposed Improvement	
Hot-Mix Asphalt Resurfacing	

1. Plans and proposal forms will be available in the office of

Tazewell County Engineer 21308 Illinois Route 9 Tremont, Illinois 61568

2. Prequalification

Location

If checked, the 2 apparent as read low bidders must file within 24 hours after the letting an "Affidavit of Availability" (Form BC 57) in triplicate, showing all uncompleted contracts awarded to them and all low bids pending award for Federal, State, County, Municipal and private work. One original shall be filed with the Awarding Authority and two originals with the IDOT District Office.

- 3. The Awarding Authority reserves the right to waive technicalities and to reject any or all proposals as provided in BLRS Special Provision for Bidding Requirements and Conditions for Contract Proposals.
- 4. The following BLR Forms shall be returned by the bidder to the Awarding Authority:
 - a. Local Public Agency Formal Contract Proposal (BLR 12200)
 - b. Schedule of Prices (BLR 12201)
 - c. Proposal Bid Bond (BLR 12230) (if applicable)
 - d. Apprenticeship or Training Program Certification (BLR 12325) (do not use for project with Federal funds.)
 - e. Affidavit of Illinois Business Office (BLR 12326) (do not use for project with Federal funds)
- 5. The quantities appearing in the bid schedule are approximate and are prepared for the comparison of bids. Payment to the Contractor will be made only for the actual quantities of work performed and accepted or materials furnished according to the contract. The scheduled quantities of work to be done and materials to be furnished may be increased, decreased or omitted as hereinafter provided.
- 6. Submission of a bid shall be conclusive assurance and warranty the bidder has examined the plans and understands all requirements for the performance of work. The bidder will be responsible for all errors in the proposal resulting from failure or neglect to conduct an in depth examination. The Awarding Authority will, in no case, be responsible for any costs, expenses, losses or changes in anticipated profits resulting from such failure or neglect of the bidder.
- 7. The bidder shall take no advantage of any error or omission in the proposal and advertised contract.
- 8. If a special envelope is supplied by the Awarding Authority, each proposal should be submitted in that envelope furnished by the Awarding Agency and the blank spaces on the envelope shall be filled in correctly to clearly indicate its contents. When an envelope other than the special one furnished by the Awarding Authority is used, it shall be marked to clearly indicate its contents. When sent by mail, the sealed proposal shall be addressed to the Awarding Authority at the address and in care of the official in whose office the bids are to be received. All proposals shall be filed prior to the time and at the place specified in the Notice to Bidders. Proposals received after the time specified will be returned to the bidder unopened.
- 9. Permission will be given to a bidder to withdraw a proposal if the bidder makes the request in writing or in person before the time for opening proposals.

Lo	cal Public Agency	County	Section Number	Route(s) (Street/Road Name)
W	ashington Road District	Tazewell	23-19000-01-GM(N-MF	TR 7 Dutch Lane
			PROPOSAL	,
1.	Proposal of			
			Contractor's Name	
		(Contractor's Address	
2.	The plans for the proposed work ar	e those prepared by t	he Tazewell County Highway [Department
	and approved by the Department o	f Transportation on <u>N</u>	'a	
3.		Construction" and th	by the Department of Transportation e " Supplemental Specifications and	and designated as "Standard Recurring Special Provisions" thereto,
4.	The undersigned agrees to accept Recurring Special Provisions" conf		ct, the applicable Special Provisions i.	indicated on the "Check Sheet for
5.	The undersigned agrees to complete is granted in accordance with the s	_	working days or by 08/	unless additional time
6.		s not required, the prote a contract and con	pposal guaranty check will be held in	posit a contract bond for the full amount of lieu thereof. If this proposal is accepted greed that the Bid Bond of check shall be
7.	the unit price multiplied by the qua	ntity, the unit price sh	If no total price is shown or if there all govern. If a unit price is omitted, the leclared unacceptable if neither a uni	
8.	The undersigned submits herewith	the schedule of price	s on BLR 12201 covering the work to	be performed under this contract.
9.				combinations on BLR 12201, the work specified in the Schedule for Multiple Bids
10.	A proposal guaranty in the proper	amount, as specified i	n BLRS Special Provision for Bidding	g Requirements and Conditions for
	Contract Proposals, will be require	d. Bid Bonds <u>Will</u>	be allowed as a proposal guara	inty. Accompanying this proposal is either
	a bid bond, if allowed, on Departme	ent form BLR 12230 o	or a proposal guaranty check, comply	ring with the specifications, made payable
	to: Washington Township Su			
	The amount of the check is			().
		Attach Cashier	's Check or Certified Check Here	
		hich would be require	ed to cover two or more bid proposal d for each individual bid proposal. If t ay be found.	
	The proposal guaranty check will	be found in the bid pr	oposal for: Section Number	

Local Public Agency	County	Section Number	Route(s) (Street/Road Name)
Washington Road District	Tazewell	23-19000-01-GM(N-MFT	TR 7 Dutch Lane

CONTRACTOR CERTIFICATIONS

The certifications hereinafter made by the bidder are each a material representation of fact upon which reliance is placed should the Department enter into the contract with the bidder.

- 1. **Debt Delinquency.** The bidder or contractor or subcontractor, respectively, certifies that it is not delinquent in the payment of any tax administered by the Department of Revenue unless the individual or other entity is contesting, in accordance with the procedure established by the appropriate Revenue Act, its liability for the tax or the amount of the tax. Making a false statement voids the contract and allows the Department to recover all amounts paid to the individual or entity under the contract in a civil action.
- 2. **Bid-Rigging or Bid Rotating**. The bidder or contractor or subcontractor, respectively, certifies that it is not barred from contracting with the Department by reason of a violation of either 720 ILCS 5/33E-3 or 720 ILCS 5/33E-4.

A violation of section 33E-3 would be represented by a conviction of the crime of bid-rigging which, in addition to Class 3 felony sentencing, provides that any person convicted of this offense, or any similar offense of any state or the United States which contains the same elements as this offense shall be barred for 5 years from the date of conviction from contracting with any unit of State or local government. No corporation shall be barred from contracting with any unit of State or local government as a result of a conviction under this Section of any employee or agent of such corporation if the employee so convicted is no longer employed by the corporation: (1) it has been finally adjudicated not guilty or (2) if it demonstrates to the governmental entity with which it seeks to contract that entity finds that the commission of the offense was neither authorized, requested, commanded, nor performed by a director, officer or a high managerial agent on behalf of the corporation.

A violation of Section 33E-4 would be represented by a conviction of the crime of bid-rotating which, in addition to Class 2 felony sentencing, provides that any person convicted of this offense or any similar offense of any state or the United States which contains the same elements as this offense shall be permanently barred from contracting with any unit of State of Local government. No corporation shall be barred from contracting with any unit of State or Local government as a result of a conviction under this Section of any employee or agent of such corporation if the employee so convicted is no longer employed by the corporation and: (1) it has been finally adjudicated not guilty or (2) if it demonstrates to the governmental entity with which it seeks to contract and that entity finds that the commission of the offense was neither authorized, requested, commanded, nor performed by a director, officer or a high managerial agent on behalf of the corporation.

- 3. **Bribery.** The bidder or contractor or subcontractor, respectively, certifies that, it has not been convicted of bribery or attempting to bribe an officer or employee of the State of Illinois or any unit of local government, nor has the firm made an admission of guilt of such conduct which is a matter or record, nor has an official, agent, or employee of the firm committed bribery or attempted bribery on behalf of the firm and pursuant to the direction or authorization of a responsible official of the firm.
- 4. **Interim Suspension or Suspension.** The bidder or contractor or subcontractor, respectively, certifies that it is not currently under a suspension as defined in Subpart I of Title 44 Subtitle A Chapter III Part 6 of the Illinois Administrative code. Furthermore, if suspended prior to completion of this work, the contract or contracts executed for the completion of this work may be canceled.

Local Public Agency	County		Section Number	Route(s	s) (Stree	t/Road Name)
Washington Road District	Tazewell	ewell 23-19000-0		TR 7 Dutch Lane		
SIGNATURES						
(If an individual)		Bidd	er Signature & Date			
		Busi	ness Address			
		City			State	Zip Code
(If a partnership)		Firm	Name			
17						
		Sign	ature & Date			
		Title				
		Ruei	ness Address			
		Dusi	iless Address			
		City			State	Zip Code
Insert the Names and Addresses of a	ll Partners					
(If a corporation)		Corp	orate Name			
		Sign	ature & Date			
		Title				
		Busi	ness Address			
		City			State	Zip Code
		_	• • •			
Insc	ert Names of Officers	Pres	ident			

	Secretary
Attest:	
	Treasurer
Secretary	



Schedule of Prices



Contractor's Name			
Contractor's Address		City	State Zip Code
Local Public Agency		County	Section Number
Washington Road District		Tazewell	23-19000-01-GM(N-MFT)
Route(s) (Street/Road Name)			
TR 7 Dutch Lane			
	Schedule for	Multiple Bids	
Combination Letter	Section Inclu	ded in Combinations	Total
(For complet		or Single Bid se items, see plans and sp	pecifications.)

Item Number	Items	Unit	Quantity	Unit Price	Total
1	HMA SURF REM BUTT JT	SQ YD	244		
2	TEMPORARY RAMP	SQ YD	20		
3	P BIT MATLS TACK CT	POUND	27139		
4	HMA SC IL-9.5 C N50	TON	3214		
5	TRAF CONT & PROT SPL	L SUM	1		
		<u>'</u>	Bi	dder's Total Proposal	

- 1. Each pay item should have a unit price and a total price.
- 2. If no total price is shown or if there is a discrepancy between the product of the unit price multiplied by the quantity, the unit price shall govern.
- 3. If a unit price is omitted, the total price will be divided by the quantity in order to establish a unit price.
- 4. A bid may be declared unacceptable if neither a unit price or total price is shown.



Local Public Agency Proposal Bid Bond

Local Public Agency		County	Section Number
Washington Road District		Tazewell	23-19000-01-GM(N-MFT)
WE,			as PRINCIPAL, and
			as SURETY, are held jointly,
severally and firmly bound unto the above Local Public Agency (he price, or for the amount specified in the proposal documents in effebind ourselves, our heirs, executors, administrators, successors, a instrument.	ect on the	date of invitation for bids	s, whichever is the lesser sum. We
WHEREAS THE CONDITION OF THE FOREGOING OB proposal to the LPA acting through its awarding authority for the contract and the PRINCIPAL shall within fifteen (15) days after award enter performance of the work, and furnish evidence of the required insurand Bridge Construction" and applicable Supplemental Specification full force and effect. IN THE EVENT the LPA determines the PRINCIPAL has requirements set forth in the preceding paragraph, then the LPA actions.	onstruction warded to into a forr rance cove ons, then the failed to en	of the work designated the PRINCIPAL by the nal contract, furnish sur- erage, all as provided in his obligation shall beco- nter into a formal contra- gh its awarding authority	as the above section. LPA for the above designated section ety guaranteeing the faithful the "Standard Specifications for Road me void; otherwise it shall remain in ct in compliance with any y shall immediately be entitled to
recover the full penal sum set out above, together with all court cos IN TESTIMONY WHEREOF, the said PRINCIPAL a			
respective officers this of	nd the said	a SURETY flave caused	a this instrument to be signed by their
Day Month and Year			
	rincipal		
Company Name] [Company Name	
Signature & Date] [Signature & Date	
By:	Ву:		
Title] [Title	
(If Principal is a joint venture of two or more contractors, the compa	່ any names	s, and authorized signatu	ures of each contractor must be
affixed.)	Surety		
Name of Surety	•	Signature of Attorney-in	-Fact Signature & Date
	By:	,	
STATE OF IL			
COUNTY OF			
1	, a Notary	Public in and for said co	ounty do hereby certify that
(househouse of today in the classical		f .f DDINOIDAL & OUDET	
(Insert names of individuals signi who are each personally known to me to be the same persons who PRINCIPAL and SURETY, appeared before me this day in person instruments as their free and voluntary act for the uses and purpos	ose names and ackno	are subscribed to the forward respectively, t	oregoing instrument on behalf of
Given under my hand and notarial seal this day	y of		
Day		Month and Year	
		Notary Public S	Signature & Date
(SEAL, if required by the LPA)			
		Date comm	nission expires

County	Section Number		
Tazewell	23-19000-01-GM(N-MFT)		
BOND			
tronic bid bond is allow	red)		
identified electronic bid bo ne bid bond as shown abo	ond has been executed and the ove. (If PRINCIPAL is a joint venture be affixed for each contractor in the		
Company/Bidder Name	Company/Bidder Name		
Signature & Date			
Title			
	Tazewell BOND ctronic bid bond is allow ove section of the Proposidentified electronic bid bond as shown about a shown a shown about a shown a shown about a shown		



Affidavit of Availability

For the Letting of

Bureau of Construction 2300 South Dirksen Parkway/Room 322 Springfield, IL 62764 Instructions: Complete this form by either typing or using black ink. "Authorization to Bid" will not be issued unless both sides of this form are completed in detail. Use additional forms as needed to list all work.

Part I. Work Under Contract

List below all work you have under contract as either a prime contractor or a subcontractor. It is required to include all pending low bids not yet awarded or rejected. In a joint venture, list only that portion of the work which is the responsibility of your company. The uncompleted dollar value is to be based upon the most recent engineer's or owners estimate, and must include work subcontracted to others. If no work is contracted, show NONE.

	1	2	3	4	Awards Pending	Accumulated Totals
Contract Number						
Contract With						
Estimated Completion Date						
Total Contract Price						
Uncompleted Dollar Value if Firm is the Prime Contractor						
Uncompleted Dollar Value if Firm is the Subcontractor						
Total Value of All Work						

Part II. Awards Pending and Uncompleted Work to be done with your own forces.

List below the uncompleted dollar value of work for each contract and awards pending to be completed with your own forces. All work subcontracted to others will be listed on the reverse of this form. In a joint venture, list only that portion of the work to be done by your company. If no work is contracted, show NONE.

company. If no work is contracted	I, SHOW INCINE.			
Earthwork				
Portland Cement Concrete Paving				
HMA Plant Mix				
HMA Paving				
Clean & Seal Cracks/Joints				
Aggregate Bases, Surfaces				
Highway, R.R., Waterway Struc.				
Drainage				
Electrical				
Cover and Seal Coats				
Concrete Construction				
Landscaping				
Fencing				
Guardrail				
Painting				
Signing				
Cold Milling, Planning, Rotomilling				
Demolition				
Pavement Markings (Paint)				
Other Construction (List)				
Totals				

Disclosure of this information is REQUIRED to accomplish the statutory purpose as outlined in the "Illinois Procurement Code." Failure to comply will result in non-issuance of an "Authorization To Bid." This form has been approved by the State Forms Management Center.

	1	2	3	4	Awards Pending
Subcontractor					
Type of Work					
Subcontract Price					
Amount Uncompleted					
Subcontractor					
Type of Work					
Subcontract Price					
Amount Uncompleted					
Subcontractor					
Type of Work					
Subcontract Price					
Amount Uncompleted					
Subcontractor					
Type of Work					
Subcontract Price					
Amount Uncompleted					
Subcontractor					
Type of Work					
Subcontract Price					
Amount Uncompleted					
Total Uncompleted					
Notary					
I, being duly sworn, do herel undersigned for Federal, Sta rejected and ALL estimated	ate, County, City and p				
Officer or Director			Subscribed	and sworn to before n	20
				_day of	
Title			uns	_ day or	
Signature		Date			
			(Signature of Notary F	'ublic)
			My commiss	sion expires	
Company					
,,,					
Address					
/ tudiooo					
City	State	Zip Code			
Oity	State	Zip Godg		(Notary Seal)	
				(Hotaly Ocal)	

Part III. Work Subcontracted to Others.

Add pages for additional contracts



Apprenticeship and Training Program Certification

Local Public Agency	County	Stre	eet Name/Road Name	Section Number
Washington Road District	Tazewell	TR	7 Dutch Lane	23-19000-01-GM(N-MFT)
All contractors are required to complet For this contract proposal or for all bid For the following deliver and install bid	dding groups in this deliver	and install		
Illinois Department of Transportation police to be awarded to the lowest responsive a to all other responsibility factors, this conting participation in apprenticeship or training. Bureau of Apprenticeship and Training, a are required to complete the following cere	nd responsible bidder. The tract or deliver and install p programs that are (1) appr nd (2) applicable to the wo	e award de roposal rec oved by an	cision is subject to appro juires all bidders and all b d registered with the Unit	val by the Department. In addition bidder's subcontractors to disclose led States Department of Labor's
1. Except as provided in paragraph 4 belogroup program, in an approved apprentice its own employees.				
2. The undersigned bidder further certified time of such bid, participating in an approperformance of work pursuant to this contwork of the subcontract.	ved, applicable apprentice	ship or traiı	ning program; or (B) will,	prior to commencement of
3. The undersigned bidder, by inclusion i Certificate of Registration for all of the typemployees. Types of work or craft that wi any type of work or craft job category for	es of work or crafts in which Il be subcontracted shall be	ch the bidde e included a	er is a participant and tha and listed as subcontract	t will be performed with the bidder's work. The list shall also indicate
4. Except for any work identified above, if install proposal solely by individual owner would be required, check the following bo	rs, partners or members an	d not by er	nployees to whom the pa	yment of prevailing rates of wages
The requirements of this certification and provision to be included in all approved si each type of work or craft job category the afterward may require the production of a Labor evidencing such participation by the shall not be necessary that any applicable employment during the performance of the	ubcontracts. The bidder is at will be utilized on the pro copy of each applicable C e contractor and any or all e program sponsor be curre	responsible piect is according to a control of its subcording taking tak	e for making a complete punted for and listed. The Registration issued by the portractors. In order to full or that it will take applications.	report and shall make certain that e Department at any time before or ne United States Department of fill the participation requirement, it
Bidder		Si	gnature & Date	
Title				
Address		City		State Zip Code



Affidavit of Illinois Business Office

Local Public Agency	County	Street Name/Road Name	Section Number
Washington Road District	Tazewell	TR 7 Dutch Lane	23-19000-01-GM(N-MFT)
	- £		
Name of Affiant	of	City of Affiant	State of Affiant
being first duly sworn upon oath, state as follow	ws:	City of Amant	State of Affiant
1. That I am the	of		
Officer or Position		Bidder	·
2. That I have personal knowledge of the facts		Biddi	
3. That, if selected under the proposal describe	ed above,		ll maintain a business office in the
0	,	Bidder	
State of Illinois, which will be located in		County, Illinois.	
	County		
4. That this business office will serve as the prithis proposal.	imary place of employ	ment for any persons employed in the	e construction contemplated by
5. That this Affidavit is given as a requirement	of state law as provide	ed in Section 30-22(8) of the Illinois P	rocurement Code.
		Signature & Date	
		D: (A)	
		Print Name of Affiant	
Notary Public			
State of IL			
County			
	an.	by	
Signed (or subscribed or attested) before me of	(date)	by	
	(dato)		
- Ir	name/s of person/s)		, authorized agent(s) of
(I	iame/s or person/s)		
Bidder			
		Notary Public Signa	ature & Date
(SEAL)		My commission exp	ires

INDEX FOR SUPPLEMENTAL SPECIFICATIONS AND RECURRING SPECIAL PROVISIONS

Adopted January 1, 2023

This index contains a listing of SUPPLEMENTAL SPECIFICATIONS and frequently used RECURRING SPECIAL PROVISIONS.

ERRATA Standard Specifications for Road and Bridge Construction

(Adopted 1-1-22) (Revised 1-1-23)

SUPPLEMENTAL SPECIFICATIONS

Std. Spe	<u>ec. Sec.</u>	Page No.
202	Earth and Rock Excavation	1
204	Borrow and Furnished Excavation	2
207	Porous Granular Embankment	3
211	Topsoil and Compost	
407	Hot-Mix Asphalt Pavement (Full-Depth)	5
420	Portland Cement Concrete Pavement	6
502	Excavation for Structures	7
509	Metal Railings	8
540	Box Culverts	9
542	Pipe Culverts	29
586	Granular Backfill for Structures	
644	High Tension Cable Median Barrier	35
782	Reflectors	
801	Electrical Requirements	38
821	Roadway Luminaires	40
1003	Fine Aggregates	41
1004	Coarse Aggregates	42
1020	Portland Cement Concrete	43
1030	Hot-Mix Asphalt	44
1067	Luminaire	45
1097	Reflectors	52



32

Check Sheet for Recurring Special Provisions

145

Local Public A	gency		County	Section Number
Washingtor	n Road I	District	Tazewell	23-19000-01-GM(N-
Check thi	s box for	lettings prior to 01/01/2023.		
The Following	Recurring	g Special Provisions Indicated By An "X" Are Applicable To	o This Contract And A	re Included By Reference:
		Recurring Special Provisio	<u>ns</u>	
Chec	k Sheet #			Page No.
1		Additional State Requirements for Federal-Aid Construction	tion Contracts	53
2		Subletting of Contracts (Federal-Aid Contracts)		56
3		EEO		57
4		Specific EEO Responsibilities Non Federal-Aid Contract	S	67
5		Required Provisions - State Contracts		72
6		Asbestos Bearing Pad Removal		78
7		Asbestos Waterproofing Membrane and Asbestos HMA	Surface Removal	79
8		Temporary Stream Crossings and In-Stream Work Pads	3	80
9		Construction Layout Stakes		81
10		Use of Geotextile Fabric for Railroad Crossing		84
11		Subsealing of Concrete Pavements		86
12		Hot-Mix Asphalt Surface Correction		90
13		Pavement and Shoulder Resurfacing		92
14		Patching with Hot-Mix Asphalt Overlay Removal		93
15		Polymer Concrete		95
16		Reserved		97
17		Bicycle Racks		98
18		Temporary Portable Bridge Traffic Signals		100
19		Nighttime Inspection of Roadway Lighting		102
20		English Substitution of Metric Bolts		103
21		Calcium Chloride Accelerator for Portland Cement Conc	rete	104
22		Quality Control of Concrete Mixtures at the Plant		105
23		Quality Control/Quality Assurance of Concrete Mixtures		113
24		Reserved		129
25		Reserved		130
26		Temporary Raised Pavement Markers		131
27		Restoring Bridge Approach Pavements Using High-Dens	sity Foam	132
28		Portland Cement Concrete Inlay or Overlay		135
29		Portland Cement Concrete Partial Depth Hot-Mix Aspha	It Patching	139
30		Longitudinal Joint and Crack Patching		142
31		Concrete Mix Design - Department Provided		144

Station Numbers in Pavements or Overlays

 Local Public Agency
 County
 Section Number

 Washington Road District
 Tazewell
 23-19000-01-GM(N-MFT)

The Following Local Roads And Streets Recurring Special Provisions Indicated By An "X" Are Applicable To This Contract And Are Included By Reference:

Local Roads And Streets Recurring Special Provisions

Chec	k Sheet #	<u>#</u>	<u>Page No.</u>
LRS 1		Reserved	147
LRS 2		Furnished Excavation	148
LRS 3	\boxtimes	Work Zone Traffic Control Surveillance	149
LRS 4	\boxtimes	Flaggers in Work Zones	150
LRS 5	\boxtimes	Contract Claims	151
LRS 6	\boxtimes	Bidding Requirements and Conditions for Contract Proposals	152
LRS 7		Bidding Requirements and Conditions for Material Proposals	158
LRS 8		Reserved	164
LRS 9		Bituminous Surface Treatments	165
LRS 10		Reserved	169
LRS 11	\boxtimes	Employment Practices	170
LRS 12	\boxtimes	Wages of Employees on Public Works	172
LRS 13	\boxtimes	Selection of Labor	174
LRS 14		Paving Brick and Concrete Paver Pavements and Sidewalks	175
LRS 15	\boxtimes	Partial Payments	178
LRS 16		Protests on Local Lettings	179
LRS 17	\boxtimes	Substance Abuse Prevention Program	180
LRS 18		Multigrade Cold Mix Asphalt	181
LRS 19		Reflective Crack Control Treatment	182

TABLE OF CONTENTS

Page 1 **Bidding Requirements and Conditions** Description of Work Traffic Traffic Control Plan Substitution of Bituminous Mixtures Page 2 Hot-Mix Asphalt Surface Removal- Butt Joint Aggregate Shoulders Weight Limits General Notes **Pre-Construction Meeting** Time Schedule Wages of Employees on Public Works **BDE Special Provisions Check Sheets** Page 3-4 Page 5-15 **BDE Special Provisions** Page 16-22 LR Special Provisions Page 23 **Project Location Map** Page 24 **Quantity Sheet** Page 25 **Typical Cross Section** Page 26 Standard for HMA Surfacing at Sideroads, Entrances & Mailboxes Page 27-29 **Butt Joints**

Traffic Control Standards

Page 30-37



Special Provisions



Local Public Agency	County	Section Number
Washington R.D.	Tazewell	23-19000-01-GM(N-MFT)
The following Special Provision supplement the "Standard Special Provision Special Provision Special Provision Supplement The Indiana Special Provision Special Provision Supplement The Indiana Special Provision Supplement	cifications for Road and Bridge Cor	nstruction", adopted
January 1, 2022 , the latest e	edition of the "Manual on Uniform ⁻	Traffic Control Devices for
Streets and Highways", and the "Manual of Test Procedures of Supplemental Specification and Recurring Special Provisions in govern the construction of the above named section, and in cas Special Provisions shall take precedence and shall govern.	dicated on the Check Sheet include	led here in which apply to and
BIDDING REQUIREMENTS AND CONDITIONS: P	requalification of bidders wit	th the Illinois Department of
Transportation is required.		
DESCRIPTION OF WORK: The work of this section Mix "C", N50 over an existing bituminous surface an	•	t Surface Course, IL-9.5,
TRAFFIC: TR 7 Dutch Lane shall remain open for b	ooth local and through traffic	at all times. The
Washington Township Highway Commissioner shall		
of construction to properly notify the property owners	s along the construction imp	rovement route.
TRAFFIC CONTROL PLAN: Traffic Control shall be "Standard Specifications for Road and Bridge Const		
"Manual on Uniform Traffic Control Devices for Street	ets and Highways", these Sp	
special details and Highway Standards contained he	erein and in the plans.	
Special attention is called to Articles 107.09 and 107 Bridge Construction" and the Traffic Control Standar 701306-04 and 701901-08 contained herein.	-	
The presence of temporary traffic control drawings of item or not, does not relieve the Contractor of his obconditions warrant by the Engineer, all protection de Special Provisions.	oligation to the public. The C	Contractor shall provide, if
"NO PASSING ZONES NOT STRIPED NEXT 701.17.	MILES" signs shall be poste	d in accordance with Article
Construction signs shall meet the current Standard	Specifications for Traffic Cor	ntrol Items.
Basis of payment: All required Traffic Control shall I CONTROL & PROTECTION, (SPECIAL).	be paid for at the contract-lu	mp sum price for TRAFFIC
SUBSTITUTION OF BITUMINOUS MIXTURES: Bit substituted for the designs specified at the approval Engineer with an approved mix design at least 24 ho substitute mix shall be solely at the discretion of the for under the same applicable articles as the mixture	of the Engineer. The contra ours prior to its use for his re Engineer. The new mixture	actor shall provide the eview. Use of the proposed
I .		

 Local Public Agency
 County
 Section Number

 Washington R.D.
 Tazewell
 23-19000-01-GM

HOT-MIX ASPHALT SURFACE REMOVAL- BUTT JOINT:

The surface removal shall be performed according to Article 406.08 and Section 440.

Revise Article 440.06 Disposal of Material to read as follows: All milled material will remain the property of the Washington Township Road District and shall be transported from the job site to the Washington Township Road District storage yard located at the intersection of Washington Rd and Cooper Road in Washington, Illinois. Other sites may be determined by mutual agreement between the Contractor and the Road District. If other sites are approved, the Contractor will be responsible for preventing theft of milled material or unauthorized removal of said material from sites other than Washington Township Road District property.

Add the following to Article 440.08 Basis of Payment: Hauling of milled material shall be included in the cost of Hot-Mix Asphalt Surface Removal- Butt Joint and no extra compensation will be allowed.

AGGREGATE SHOULDERS: Aggregate shoulders shall be constructed by others.

<u>WEIGHT LIMITS:</u> Legal weight limits shall be observed on Washington Road District roads and structures they contain at all times.

GENERAL NOTES: Where section or subsection monuments are encountered, the Engineer shall be notified before such monuments are removed. The Contractor shall protect and carefully preserve all property markers and monuments until the owner, and authorized surveyor or agent has witnessed or otherwise referenced their location.

<u>PRE-CONSTRUCTION MEETING:</u> A pre-construction meeting for this Section is required between the Contractor, Highway Commissioner and the Resident Engineer.

TIME SCHEDULE: The specified completion date for this project is August 31, 2023.

WAGES OF EMPLOYEES ON PUBLIC WORKS: Add the following to paragraph #1 of the Special Provision for Wages of Employees on Public Works, Check Sheet LRS#12: Prevailing wage rates may be obtained from the IDOL (Illinois Department of Labor) website at:

https://www2.illinois.gov/idol/Laws-Rules/CONMED/Pages/Rates.aspx

BDE SPECIAL PROVISIONS For the April 28, 2023 and June 16, 2023 Lettings

The following special provisions indicated by a "check mark" are applicable to this contract and will be included by the Project Coordination and Implementation Section of the Bureau of Design & Environment (BDE).

Fil	e Name	#		Special Provision Title	Effective	Revised
	80099			Accessible Pedestrian Signals (APS)	April 1, 2003	Jan. 1, 2022
	80274	2	\Box	Aggregate Subgrade Improvement	April 1, 2012	April 1, 2022
	80192			Automated Flagger Assistance Devices	Jan. 1, 2008	April 1, 2023
	80173		\Box	Bituminous Materials Cost Adjustments	Nov. 2, 2006	Aug. 1, 2017
	80426		同	Bituminous Surface Treatment with Fog Seal	Jan. 1, 2020	Jan. 1, 2022
	80436	6		Blended Finely Divided Minerals	April 1, 2021	
*	80241	7		Bridge Demolition Debris	July 1, 2009	
*	50531	8	\Box	Building Removal	Sept. 1, 1990	Aug. 1, 2022
*	50261	9		Building Removal with Asbestos Abatement	Sept. 1, 1990	Aug. 1, 2022
	80384	10	√	Compensable Delay Costs	June 2, 2017	April 1, 2019
*	80198	11		Completion Date (via calendar days)	April 1, 2008	•
*	80199	12		Completion Date (via calendar days) Plus Working Days	April 1, 2008	
	80261	13		Construction Air Quality – Diesel Retrofit	June 1, 2010	Nov. 1, 2014
	80434	14		Corrugated Plastic Pipe (Culvert and Storm Sewer)	Jan. 1, 2021	
*	80029	15		Disadvantaged Business Enterprise Participation	Sept. 1, 2000	Mar. 2, 2019
	80229	16		Fuel Cost Adjustment	April 1, 2009	Aug. 1, 2017
	80447	17		Grading and Shaping Ditches	Jan. 1, 2023	•
	80433	18		Green Preformed Thermoplastic Pavement Markings	Jan. 1, 2021	Jan. 1, 2022
	80443	19		High Tension Cable Median Barrier Removal	April 1, 2022	
	80446	20		Hot-Mix Asphalt - Longitudinal Joint Sealant	Nov. 1, 2022	
	80438	21		Illinois Works Apprenticeship Initiative – State Funded Contracts	June 2, 2021	Sept. 2, 2021
	80045			Material Transfer Device	June 15, 1999	Jan. 1, 2022
	80441		✓	Performance Graded Asphalt Binder	Jan. 1, 2023	
*	3426I	24		Railroad Protective Liability Insurance	Dec. 1, 1986	Jan. 1, 2022
	80445			Seeding	Nov. 1, 2022	
	80448	26		Source of Supply and Quality Requirements	Jan. 2, 2023	
	80340			Speed Display Trailer	April 2, 2014	Jan. 1, 2022
	80127			Steel Cost Adjustment	April 2, 2004	Jan. 1, 2022
	80397			Subcontractor and DBE Payment Reporting	April 2, 2018	
	80391	30	✓	Subcontractor Mobilization Payments	Nov. 2, 2017	April 1, 2019
	80437		Ш	Submission of Payroll Records	April 1, 2021	Nov. 1, 2022
	80435		Ц	Surface Testing of Pavements – IRI	Jan. 1, 2021	Jan. 1, 2023
	80410		Ц	Traffic Spotters	Jan. 1, 2019	
*	20338		Ц	Training Special Provisions	Oct. 15, 1975	Sept. 2, 2021
	80429		Ц	Ultra-Thin Bonded Wearing Course	April 1, 2020	Jan. 1, 2022
	80439	36	\checkmark	Vehicle and Equipment Warning Lights	Nov. 1, 2021	Nov. 1, 2022
	80440		Ц	Waterproofing Membrane System	Nov. 1, 2021	
	80302		닏	Weekly DBE Trucking Reports	June 2, 2012	Nov. 1, 2021
	80427		\sqcup	Work Zone Traffic Control Devices	Mar. 2, 2020	
*	80071	40	Ш	Working Days	Jan. 1, 2002	

Highlighted items indicate a new or revised special provision for the letting.

An * indicates the special provision requires additional information from the designer, which needs to be submitted separately. The Project Coordination and Implementation Section will then include the information in the applicable special provision.

The following special provisions have been deleted from use.

File Name	Special Provision Title	Effective	Revised
50481	Building Removal-Case II (Non-Friable Asbestos)	Sept. 1, 1990	April 1, 2010
50491	Building Removal-Case III (Friable Asbestos)	Sept. 1, 1990	April 1, 2010

The following special provisions are in the 2023 Supplemental Specifications and Recurring Special Provisions.

File Name 80293	Special Provision Title Concrete Box Culverts with Skews > 30	New Location(s) Articles 540.04 & 540.06	Effective April 1, 2012	Revised July 1, 2016
80311	Degrees and Design Fills ≤ 5 Feet Concrete End Sections for Pipe Culverts	Articles 540.07, 542.01, 542.02, 542.07, 542.11 & 542.12	Jan. 1, 2013	April 1, 2016
80422	High Tension Cable Median Barrier	Articles 644.02, 644.05, 782.01, 782.04, 782.07 & 1097.02	Jan. 1, 2020	Jan. 1, 2022
80442	Hot-Mix Asphalt	Articles 1030.09 & 1030.10	Jan. 1, 2022	Aug. 1, 2022
80444	Hot-Mix Asphalt – Patching	Errata – Article 442.08(b)	April 1, 2022	
80411	Luminaires, LED	Articles 801.05(a), 821.02(d), 821.03, 821.08 & 1067.01-1067.06	April 1, 2019	Jan. 1, 2022
80418	Mechanically Stabilized Earth Retaining Walls	Articles 1003.07 & 1004.06	Nov. 1, 2019	Nov. 1, 2020
80430	Portland Cement Concrete – Haul Time	Article 1020.11(a)(7)	July 1, 2020	
80395	Sloped Metal End Section for Pipe Culverts	Articles 540.07, 542.01, 542.02, 542.07, 542.11 & 542.12	Jan. 1, 2018	
80318	Traversable Pipe Grate for Concrete End Sections	Articles 540.04, 540.07, 540.08 & 542.01, 542.02, 542.07, 542.11 & 542.12	Jan. 1, 2013	Jan. 1, 2018

COMPENSABLE DELAY COSTS (BDE)

Effective: June 2, 2017 Revised: April 1, 2019

Revise Article 107.40(b) of the Standard Specifications to read:

- "(b) Compensation. Compensation will not be allowed for delays, inconveniences, or damages sustained by the Contractor from conflicts with facilities not meeting the above definition; or if a conflict with a utility in an unanticipated location does not cause a shutdown of the work or a documentable reduction in the rate of progress exceeding the limits set herein. The provisions of Article 104.03 notwithstanding, compensation for delays caused by a utility in an unanticipated location will be paid according to the provisions of this Article governing minor and major delays or reduced rate of production which are defined as follows.
 - (1) Minor Delay. A minor delay occurs when the work in conflict with the utility in an unanticipated location is completely stopped for more than two hours, but not to exceed two weeks.
 - (2) Major Delay. A major delay occurs when the work in conflict with the utility in an unanticipated location is completely stopped for more than two weeks.
 - (3) Reduced Rate of Production Delay. A reduced rate of production delay occurs when the rate of production on the work in conflict with the utility in an unanticipated location decreases by more than 25 percent and lasts longer than seven calendar days."

Revise Article 107.40(c) of the Standard Specifications to read:

- "(c) Payment. Payment for Minor, Major, and Reduced Rate of Production Delays will be made as follows.
 - (1) Minor Delay. Labor idled which cannot be used on other work will be paid for according to Article 109.04(b)(1) and (2) for the time between start of the delay and the minimum remaining hours in the work shift required by the prevailing practice in the area.
 - Equipment idled which cannot be used on other work, and which is authorized to standby on the project site by the Engineer, will be paid for according to Article 109.04(b)(4).
 - (2) Major Delay. Labor will be the same as for a minor delay.

Equipment will be the same as for a minor delay, except Contractor-owned equipment will be limited to two weeks plus the cost of move-out to either the

Contractor's yard or another job and the cost to re-mobilize, whichever is less. Rental equipment may be paid for longer than two weeks provided the Contractor presents adequate support to the Department (including lease agreement) to show retaining equipment on the job is the most economical course to follow and in the public interest.

(3) Reduced Rate of Production Delay. The Contractor will be compensated for the reduced productivity for labor and equipment time in excess of the 25 percent threshold for that portion of the delay in excess of seven calendar days. Determination of compensation will be in accordance with Article 104.02, except labor and material additives will not be permitted.

Payment for escalated material costs, escalated labor costs, extended project overhead, and extended traffic control will be determined according to Article 109.13."

Revise Article 108.04(b) of the Standard Specifications to read:

- "(b) No working day will be charged under the following conditions.
 - (1) When adverse weather prevents work on the controlling item.
 - (2) When job conditions due to recent weather prevent work on the controlling item.
 - (3) When conduct or lack of conduct by the Department or its consultants, representatives, officers, agents, or employees; delay by the Department in making the site available; or delay in furnishing any items required to be furnished to the Contractor by the Department prevents work on the controlling item.
 - (4) When delays caused by utility or railroad adjustments prevent work on the controlling item.
 - (5) When strikes, lock-outs, extraordinary delays in transportation, or inability to procure critical materials prevent work on the controlling item, as long as these delays are not due to any fault of the Contractor.
 - (6) When any condition over which the Contractor has no control prevents work on the controlling item."

Revise Article 109.09(f) of the Standard Specifications to read:

"(f) Basis of Payment. After resolution of a claim in favor of the Contractor, any adjustment in time required for the work will be made according to Section 108. Any adjustment in the costs to be paid will be made for direct labor, direct materials, direct equipment, direct jobsite overhead, direct offsite overhead, and other direct costs allowed by the resolution. Adjustments in costs will not be made for interest charges, loss of anticipated profit, undocumented loss of efficiency, home office overhead and unabsorbed overhead

other than as allowed by Article 109.13, lost opportunity, preparation of claim expenses and other consequential indirect costs regardless of method of calculation.

The above Basis of Payment is an essential element of the contract and the claim cost recovery of the Contractor shall be so limited."

Add the following to Section 109 of the Standard Specifications.

"109.13 Payment for Contract Delay. Compensation for escalated material costs, escalated labor costs, extended project overhead, and extended traffic control will be allowed when such costs result from a delay meeting the criteria in the following table.

Contract Type	Cause of Delay	Length of Delay
Working Days	Article 108.04(b)(3) or Article 108.04(b)(4)	No working days have been charged for two consecutive weeks.
Completion Date	Article 108.08(b)(1) or Article 108.08(b)(7)	The Contractor has been granted a minimum two week extension of contract time, according to Article 108.08.

Payment for each of the various costs will be according to the following.

- (a) Escalated Material and/or Labor Costs. When the delay causes work, which would have otherwise been completed, to be done after material and/or labor costs have increased, such increases will be paid. Payment for escalated material costs will be limited to the increased costs substantiated by documentation furnished by the Contractor. Payment for escalated labor costs will be limited to those items in Article 109.04(b)(1) and (2), except the 35 percent and 10 percent additives will not be permitted.
- (b) Extended Project Overhead. For the duration of the delay, payment for extended project overhead will be paid as follows.
 - (1) Direct Jobsite and Offsite Overhead. Payment for documented direct jobsite overhead and documented direct offsite overhead, including onsite supervisory and administrative personnel, will be allowed according to the following table.

Original Contract Amount	Supervisory and Administrative Personnel
Up to \$5,000,000	One Project Superintendent
Over \$ 5,000,000 - up to \$25,000,000	One Project Manager, One Project Superintendent or Engineer, and One Clerk
Over \$25,000,000 - up to \$50,000,000	One Project Manager, One Project Superintendent, One Engineer, and

	One Clerk
	One Project Manager,
Over \$50,000,000	Two Project Superintendents,
Over \$50,000,000	One Engineer, and
	One Clerk

- (2) Home Office and Unabsorbed Overhead. Payment for home office and unabsorbed overhead will be calculated as 8 percent of the total delay cost.
- (c) Extended Traffic Control. Traffic control required for an extended period of time due to the delay will be paid for according to Article 109.04.

When an extended traffic control adjustment is paid under this provision, an adjusted unit price as provided for in Article 701.20(a) for increase or decrease in the value of work by more than ten percent will not be paid.

Upon payment for a contract delay under this provision, the Contractor shall assign subrogation rights to the Department for the Department's efforts of recovery from any other party for monies paid by the Department as a result of any claim under this provision. The Contractor shall fully cooperate with the Department in its efforts to recover from another party any money paid to the Contractor for delay damages under this provision."

PERFORMANCE GRADED ASPHALT BINDER (BDE)

Effective: January 1, 2023

Revise Article 1032.05 of the Standard Specifications to read:

"1032.05 Performance Graded Asphalt Binder. These materials will be accepted according to the Bureau of Materials Policy Memorandum, "Performance Graded Asphalt Binder Qualification Procedure." The Department will maintain a qualified producer list. These materials shall be free from water and shall not foam when heated to any temperature below the actual flash point. Air blown asphalt, recycle engine oil bottoms (ReOB), and polyphosphoric acid (PPA) modification shall not be used.

When requested, producers shall provide the Engineer with viscosity/temperature relationships for the performance graded asphalt binders delivered and incorporated in the work.

(a) Performance Graded (PG) Asphalt Binder. The asphalt binder shall meet the requirements of AASHTO M 320, Table 1 "Standard Specification for Performance Graded Asphalt Binder" for the grade shown on the plans and the following.

Test	Parameter
Small Strain Parameter (AASHTO PP 113) BBR, ΔTc, 40 hrs PAV (40 hrs continuous or 2 PAV at 20 hrs)	-5 °C min.

(b) Modified Performance Graded (PG) Asphalt Binder. The asphalt binder shall meet the requirements of AASHTO M 320, Table 1 "Standard Specification for Performance Graded Asphalt Binder" for the grade shown on the plans.

Asphalt binder modification shall be performed at the source, as defined in the Bureau of Materials Policy Memorandum, "Performance Graded Asphalt Binder Qualification Procedure."

Modified asphalt binder shall be safe to handle at asphalt binder production and storage temperatures or HMA construction temperatures. Safety Data Sheets (SDS) shall be provided for all asphalt modifiers.

(1) Polymer Modification (SB/SBS or SBR). Elastomers shall be added to the base asphalt binder to achieve the specified performance grade and shall be either a styrene-butadiene diblock, triblock copolymer without oil extension, or a styrenebutadiene rubber. The polymer modified asphalt binder shall be smooth, homogeneous, and be according to the requirements shown in Table 1 or 2 for the grade shown on the plans.

Table 1 - Requirements for Styrene-Butadiene Copolymer (SB/SBS) Modified Asphalt Binders			
Test	Asphalt Grade SB/SBS PG 64-28 SB/SBS PG 70-22	Asphalt Grade SB/SBS PG 64-34 SB/SBS PG 70-28 SB/SBS PG 76-22 SB/SBS PG 76-28	
Separation of Polymer ITP, "Separation of Polymer from Asphalt Binder" Difference in °F (°C) of the softening point between top and bottom portions	4 (2) max.	4 (2) max.	
TESTS ON RESIDUE FROM ROLLING THIN FILM OVEN TEST (AASHTO T 240)			
Elastic Recovery ASTM D 6084, Procedure A, 77 °F (25 °C), 100 mm elongation, %	60 min.	70 min.	

Table 2 - Requirements for Styrene-Butadiene Rubber (SBR) Modified Asphalt Binders		
Test	Asphalt Grade SBR PG 64-28 SBR PG 70-22	Asphalt Grade SB/SBS PG 64-34 SB/SBS PG 70-28 SBR PG 76-22 SBR PG 76-28
Separation of Polymer		
ITP, "Separation of Polymer from Asphalt Binder"		
Difference in °F (°C) of the softening		
point between top and bottom portions	4 (2) max.	4 (2) max.
Toughness	, ,	, ,
ASTM D 5801, 77 °F (25 °C),		
20 in./min. (500 mm/min.), inlbs (N-m)	110 (12.5) min.	110 (12.5) min.
Tenacity ASTM D 5801, 77 °F (25 °C),		
20 in./min. (500 mm/min.), inlbs (N-m)	75 (8.5) min.	75 (8.5) min.
TESTS ON RESIDUE FROM ROLLING THIN FILM OVEN TEST (AASHTO T 240)		
Elastic Recovery		
ASTM D 6084, Procedure A,		
77 °F (25 °C), 100 mm elongation, %	40 min.	50 min.

(2) Ground Tire Rubber (GTR) Modification. GTR modification is the addition of recycled ground tire rubber to liquid asphalt binder to achieve the specified performance grade. GTR shall be produced from processing automobile and/or truck tires by the ambient

grinding method or micronizing through a cryogenic process. GTR shall not exceed 1/16 in. (2 mm) in any dimension and shall not contain free metal particles, moisture that would cause foaming of the asphalt, or other foreign materials. A mineral powder (such as talc) meeting the requirements of AASHTO M 17 may be added, up to a maximum of four percent by weight of GTR to reduce sticking and caking of the GTR particles. When tested in accordance with Illinois Modified AASHTO T 27 "Standard Method of Test for Sieve Analysis of Fine and Coarse Aggregates" or AASHTO PP 74 "Standard Practice for Determination of Size and Shape of Glass Beads Used in Traffic Markings by Means of Computerized Optical Method", a 50 g sample of the GTR shall conform to the following gradation requirements.

Sieve Size Percent Pass	
No. 16 (1.18 mm)	100
No. 30 (600 µm)	95 ± 5
No. 50 (300 µm)	> 20

GTR modified asphalt binder shall be tested for rotational viscosity according to AASHTO T 316 using spindle S27. GTR modified asphalt binder shall be tested for original dynamic shear and RTFO dynamic shear according to AASHTO T 315 using a gap of 2 mm.

The GTR modified asphalt binder shall meet the requirements of Table 3.

Table 3 - Requirements for Ground Tire Rubber (GTR) Modified Asphalt Binders		
Test	Asphalt Grade GTR PG 64-28 GTR PG 70-22	Asphalt Grade GTR PG 76-22 GTR PG 76-28 GTR PG 70-28
TESTS ON RESIDUE FROM ROLLING THIN FILM OVEN TEST (AASHTO T 240)		
Elastic Recovery ASTM D 6084, Procedure A, 77 °F (25 °C), 100 mm elongation, % 60 min. 70 min.		

(3) Softener Modification (SM). Softener modification is the addition of organic compounds, such as engineered flux, bio-oil blends, modified vegetable oils, glycol amines, and fatty acid derivatives, to the base asphalt binder to achieve the specified performance grade. Softeners shall be dissolved, dispersed, or reacted in the asphalt binder to enhance its performance and shall remain compatible with the asphalt binder with no separation. Softeners shall not be added to modified PG asphalt binder as defined in Articles 1032.05(b)(1) or 1032.05(b)(2).

An Attenuated Total Reflectance-Fourier Transform Infrared spectrum (ATR-FTIR) shall be collected for both the softening compound as well as the softener modified

asphalt binder at the dose intended for qualification. The ATR-FTIR spectra shall be collected on unaged softener modified binder, 20-hour Pressurized Aging Vessel (PAV) aged softener modified binder, and 40-hour PAV aged softener modified binder. The ATR-FTIR shall be collected in accordance with Illinois Test Procedure 601. The electronic files spectral files (in one of the following extensions or equivalent: *.SPA, *.SPG, *.IRD, *.IFG, *.CSV, *.SP, *.IRS, *.GAML, *.[0-9], *.IGM, *.ABS, *.DRT, *.SBM, *.RAS) shall be submitted to the Central Bureau of Materials.

Softener modified asphalt binders shall meet the requirements in Table 4.

Table 4 - Requirements for Softener Modified Asphalt Binders		
	Asphalt Grade	
	SM PG 46-28	SM PG 46-34
Test	SM PG 52-28	SM PG 52-34
	SM PG 58-22	SM PG 58-28
	SM PG 64-22	
Small Strain Parameter (AASHTO PP 113)		
BBR, ΔTc, 40 hrs PAV (40 hrs	-5°C min.	
continuous or 2 PAV at 20 hrs)		
Large Strain Parameter (Illinois Modified		
AASHTO T 391) DSR/LAS Fatigue	> E4 0/	
Property, Δ G* peak τ, 40 hrs PAV	-	≥ 54 %
(40 hrs continuous or 2 PAV at 20 hrs)		

The following grades may be specified as tack coats.

Asphalt Grade	Use
PG 58-22, PG 58-28, PG 64-22	Tack Coat"

Revise Article 1031.06(c)(1) and 1031.06(c)(2) of the Standard Specifications to read:

"(1) RAP/RAS. When RAP is used alone or RAP is used in conjunction with RAS, the percentage of virgin ABR shall not exceed the amounts listed in the following table.

HMA Mixtures - RAP/RAS Maximum ABR % 1/2/				
Ndesign	Binder	Surface	Polymer Modified Binder or Surface ^{3/}	
30	30	30	10	
50	25	15	10	
70	15	10	10	
90	10	10	10	

1/ For Low ESAL HMA shoulder and stabilized subbase, the RAP/RAS ABR shall not exceed 50 percent of the mixture.

- 2/ When RAP/RAS ABR exceeds 20 percent, the high and low virgin asphalt binder grades shall each be reduced by one grade (i.e. 25 percent ABR would require a virgin asphalt binder grade of PG 64-22 to be reduced to a PG 58-28).
- 3/ The maximum ABR percentages for ground tire rubber (GTR) modified mixes shall be equivalent to the percentages specified for SBS/SBR polymer modified mixes.
- (2) FRAP/RAS. When FRAP is used alone or FRAP is used in conjunction with RAS, the percentage of virgin asphalt binder replacement shall not exceed the amounts listed in the following table.

HMA Mixtures - FRAP/RAS Maximum ABR % 1/ 2/				
Ndesign	Binder	Surface	Polymer Modified Binder or Surface ^{3/}	
30	55	45	15	
50	45	40	15	
70	45	35	15	
90	45	35	15	
SMA			25	
IL-4.75			35	

- 1/ For Low ESAL HMA shoulder and stabilized subbase, the FRAP/RAS ABR shall not exceed 50 percent of the mixture.
- 2/ When FRAP/RAS ABR exceeds 20 percent for all mixes, the high and low virgin asphalt binder grades shall each be reduced by one grade (i.e. 25 percent ABR would require a virgin asphalt binder grade of PG 64-22 to be reduced to a PG 58-28).
- 3/ The maximum ABR percentages for GTR modified mixes shall be equivalent to the percentages specified for SBS/SBR polymer modified mixes."

Add the following to the end of Note 2 of Article 1030.03 of the Standard Specifications.

"A dedicated storage tank for the ground tire rubber (GTR) modified asphalt binder shall be provided. This tank shall be capable of providing continuous mechanical mixing throughout and/or recirculation of the asphalt binder to provide a uniform mixture. The tank shall be heated and capable of maintaining the temperature of the asphalt binder at 300 °F to 350 °F (149 °C to 177 °C). The asphalt binder metering systems of dryer drum plants shall be calibrated with the actual GTR modified asphalt binder material with an accuracy of ± 0.40 percent."

SUBCONTRACTOR MOBILIZATION PAYMENTS (BDE)

Effective: November 2, 2017

Revised: April 1, 2019

Replace the second paragraph of Article 109.12 of the Standard Specifications with the following:

"This mobilization payment shall be made at least seven days prior to the subcontractor starting work. The amount paid shall be at the following percentage of the amount of the subcontract reported on form BC 260A submitted for the approval of the subcontractor's work.

Value of Subcontract Reported on Form BC 260A	Mobilization Percentage
Less than \$10,000	25%
\$10,000 to less than \$20,000	20%
\$20,000 to less than \$40,000	18%
\$40,000 to less than \$60,000	16%
\$60,000 to less than \$80,000	14%
\$80,000 to less than \$100,000	12%
\$100,000 to less than \$250,000	10%
\$250,000 to less than \$500,000	9%
\$500,000 to \$750,000	8%
Over \$750,000	7%"

VEHICLE AND EQUIPMENT WARNING LIGHTS (BDE)

Effective: November 1, 2021 Revised: November 1, 2022

Add the following paragraph after the first paragraph of Article 701.08 of the Standard Specifications:

"The Contractor shall equip all vehicles and equipment with high-intensity oscillating, rotating, or flashing, amber or amber-and-white, warning lights which are visible from all directions. In accordance with 625 ILCS 5/12-215, the lights may only be in operation while the vehicle or equipment is engaged in construction operations."

State of Illinois Department of Transportation Bureau of Local Roads and Streets

SPECIAL PROVISION FOR INSURANCE

Effective: February 1, 2007 Revised: August 1, 2007

All references to Sections or Articles in this specification shall be construed to mean specific Section or Article of the Standard Specifications for Road and Bridge Construction, adopted by the Department of Transportation.

The Contractor shall name the following entities as additional insured under the Contractor's general liability insurance policy in accordance with Article 107.27:
The entities listed above and their officers, employees, and agents shall be indemnified and held harmless in accordance with Article 107.26.

State of Illinois Department of Transportation Bureau of Local Roads and Streets

SPECIAL PROVISION FOR EQUIPMENT RENTAL RATES

Effective: January 1, 2012

All references to Sections or Articles in this specification shall be construed to mean a specific Section or Article of the Standard Specifications for Road and Bridge Construction, adopted by the Department of Transportation.

Replace Article 109.04(b)(4) with the following:

"(4) Equipment. For any machinery or special equipment (other than small tools) the use of which has been authorized by the Engineer, the Contractor will be paid according to the latest revision of "SCHEDULE OF AVERAGE ANNUAL EQUIPMENT OWNERSHIP EXPENSE" and latest index factor as issued by the Illinois Department of Transportation. The equipment should be of a type and size reasonably required to complete the extra work."

State of Illinois DEPARTMENT OF TRANSPORTATION Bureau of Local Roads & Streets SPECIAL PROVISION FOR

E/OLIALITY MANACEME

LOCAL QUALITY ASSURANCE/ QUALITY MANAGEMENT QC/QA Effective: January 1, 2022

Replace the first five paragraphs of Article 1030.06 of the Standard Specifications with the following:

"1030.06 Quality Management Program. The Quality Management Program (QMP) will be Quality Control / Quality Assurance (QC/QA) according to the following."

Delete Article 1030.06(d)(1) of the Standard Specifications.

Revise Article 1030.09(g)(3) of the Standard Specifications to read:

"(3) If core testing is the density verification method, the Contractor shall provide personnel and equipment to collect density verification cores for the Engineer. Core locations will be determined by the Engineer following the document "Hot-Mix Asphalt QC/QA Procedure for Determining Random Density Locations" at density verification intervals defined in Article 1030.09(b). After the Engineer identifies a density verification location and prior to opening to traffic, the Contractor shall cut a 4 in. (100 mm) diameter core. With the approval of the Engineer, the cores may be cut at a later time."

Revise Article 1030.09(h)(2) of the Standard Specifications to read:

"(2) After final rolling and prior to paving subsequent lifts, the Engineer will identify the random density verification test locations. Cores or nuclear density gauge testing will be used for density verification. The method used for density verification will be as selected below

Density Verification Method			
	Cores		
X	Nuclear Density Gauge (Correlated when		
	paving ≥ 3,000 tons per mixture)		

Density verification test locations will be determined according to the document "Hot-Mix Asphalt QC/QA Procedure for Determining Random Density Locations". The density testing interval for paving wider than or equal to 3 ft (1 m) will be 0.5 miles (800 m) for lift thicknesses of 3 in. (75 mm) or less and 0.2 miles (320 m) for lift thicknesses greater than 3 in. (75 mm). The density testing interval for paving less than 3 ft (1 m) wide will be 1 mile (1,600 m). If a day's paving will be less than the prescribed density testing interval, the length of the day's paving will be the interval for that day. The density testing interval for mixtures used for patching will be 50 patches with a minimum of one test per mixture per project.

If core testing is the density verification method, the Engineer will witness the Contractor coring, and secure and take possession of all density samples at the

density verification locations. The Engineer will test the cores collected by the Contractor for density according to Illinois Modified AASHTO T 166 or AASHTO T 275.

If nuclear density gauge testing is the density verification method, the Engineer will conduct nuclear density gauge tests. The Engineer will follow the density testing procedure detailed in the document "Illinois Modified ASTM D 2950, Standard Test Method for Density of Bituminous Concrete In-Place by Nuclear Method".

A density verification test will be the result of a single core or the average of the nuclear density tests at one location. The results of each density test must be within acceptable limits. The Engineer will promptly notify the Contractor of observed deficiencies."

Revise the seventh paragraph and all subsequent paragraphs in Section D. of the document "Hot-Mix Asphalt QC/QA Initial Daily Plant and Random Samples" to read:

"Mixtures shall be sampled from the truck at the plant by the Contractor following the same procedure used to collect QC mixture samples (Section A). This process will be witnessed by the Engineer who will take custody of the verification sample. Each sample bag with a verification mixture sample will be secured by the Engineer using a locking ID tag. Sample boxes containing the verification mixture sample will be sealed/taped by the Engineer using a security ID label."

State of Illinois DEPARTMENT OF TRANSPORTATION Bureau of Local Roads & Streets

SPECIAL PROVISION FOR EMULSIFIED ASPHALTS

Effective: January 1, 2007 Revised: February 7, 2008

All references to Sections and Articles in this Special Provision shall be construed to mean specific Sections and Articles in the Standard Specifications for Road and Bridge Construction adopted by the Department of Transportation.

Replace the table after Note 2 in Article 403.02 with the following:

	Bituminous Materials Recommended for Weather Conditions Indicated				
Type of Construction	Warm [15 °C to 30 °C]* [(60 °F to 85 °F)]*	Hot [30 °C Plus]* [(85 °F Plus)]*			
Prime	MC-30, PEP	MC-30, PEP			
Cover Coat and Seal Coat	RS-2, CRS-2, RC-800, RC-3000, MC-800, MC-3000, SC-3000, HFE-90, HFE-150, HFE-300, HFRS-2, PEA**	RS-2, CRS-2, RC-800, RC-3000, MC-800, MC-3000, SC-3000, PG46-28, PG52-28, HFE-90, HFE-150, HFE-300, HFRS-2, PEA**			

- * Temperature of the air in the shade at the time of application.
- ** PEA is only allowed on roads with low traffic volumes

Replace the table after Note 2 in Article 406.02 with the following:

Type of Construction	Bituminous Materials Recommended
Prime (tack) on Brick, Concrete, or Bituminous Bases (Note 3)	SS-1, SS-1h, CSS-1, CSS-1h, HFE-90, RC-70
Prime on Aggregate Bases (Note 4)	MC-30, PEP
Mixture for Cracks, Joints, and Flangeways	PG58-22, PG64-22

- Note 3. When emulsified asphalts are used, they shall be diluted with an equal volume of potable water. HFE emulsions shall be diluted by the manufacturer. The diluted material shall be thoroughly agitated within 24 hours of application and show no separation of water and emulsion. The diluted material shall not be returned to an approved emulsion storage tank.
- Note 4. Preparation of the bituminous PEP shall be as specified in Article 403.05.

Spraying Application Temperature Ranges						
Tune and Crade of	Temperatu	ıre Ranges				
Type and Grade of Bituminous Material	°F	°C				
Diturninous iviateriai	min max.	min max.				
PEP	60 - 130	15 - 55				
PEA	140 - 190	60 -88				
MC-30	85 - 190	30 - 90				
MC-70, RC-70, SC-70	120 - 225	50 - 105				
MC-250, SC-250	165 - 270	75 - 130				
MC-800, SC-800	200 - 305	95 - 150				
MC-3000, SC-3000	230 - 345	110 - 175				
PG46-28	275 - 385	135 - 195				
PG52-28	285 - 395	140 - 200				
RS-2, CRS-2	110 - 160	45 - 70				
SS-1, SS-1h, CSS-1, CSS-1h	75 - 130	25 - 55				
SS-1hP, CSS-1hP	75 - 130	25 - 55				
HFE-90, HFE-150, HFE-300	150 - 180	65 - 80				
HFP, CRSP, HFRS-2	150 - 180	65 - 80				
E-2	85 - 190	30 - 90				
E-3	120 - 225	50 - 105				
E-4	165 - 270	75 - 130				

Add subparagraph (g) to Article 1032.06:

(g) Penetrating Emulsified Asphalt (PEA). The penetrating emulsified asphalt shall meet the following requirements when tested according to AASHTO T59:

Viscosity, Saybolt Fural @ 25°C (77°F),	sec:	20 - 500
Sieve Test, retained on 850 μm (No. 20) sieve, maximum, Storage Stability Test, 1 day, maximum,	%: %:	0.10
Float Test @ 60°C (140°F), minimum,	sec:	150
Stone Coating Test, 3 minutes,	:	Stone Coated Thoroughly
Particle Charge	:	Negative
pH, minimum	:	7.3
Distillation Test:		
Distillation to 260°C (500°F) Residue, minimum	%:	65
Oil Distillate by Volume, maximum	%:	3
Test on residue from distillation:		
Penetration @ 25°C (77°F), 100 g, 5 sec, minimum	dmm:	300

Replace the last sentence and table of Article 1032.06 with the following:

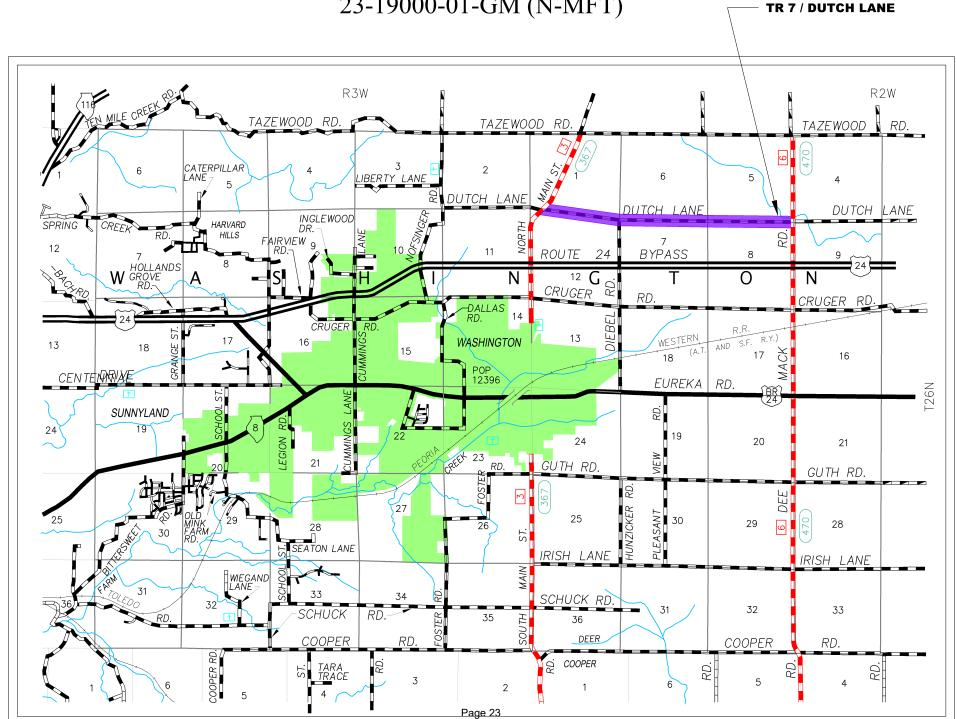
The different grades are, in general, used for the following.

Grade	Use
SS-1, SS-1h, CSS-1, CSS-1h, HFE 90, SS-1hP, CSS-1hP	Tack or fog seal
PEP	Bituminous surface treatment prime
RS-2, HFE 90, HFE 150, HFE 300, CRSP, HFP, CRS-2, HFRS-2, PEA	Bituminous surface treatment
CSS-1h Latex Modified	Microsurfacing

WASHINGTON ROAD DISTRICT

TWP. 26 N., R 2 & 3W, 3rd P.M.

23-19000-01-GM (N-MFT)



Washington R.D. Tazewell County 23-19000-01-GM (N-MFT)

QUANTITIES

Overl	ay
-------	----

Route/Section	Length (ft)	Width (ft)	<u> Area (SY)</u>
Dutch Lane / TR 7	<u>15,420</u>	22	<u>37,693</u>
	15,420		37,693

Hot-Mix Asphalt Surface Removal-Butt Joint:	244	SQ YD
---	-----	-------

50' x 22' Each End

Temporary Ramp: 20 SQ YD

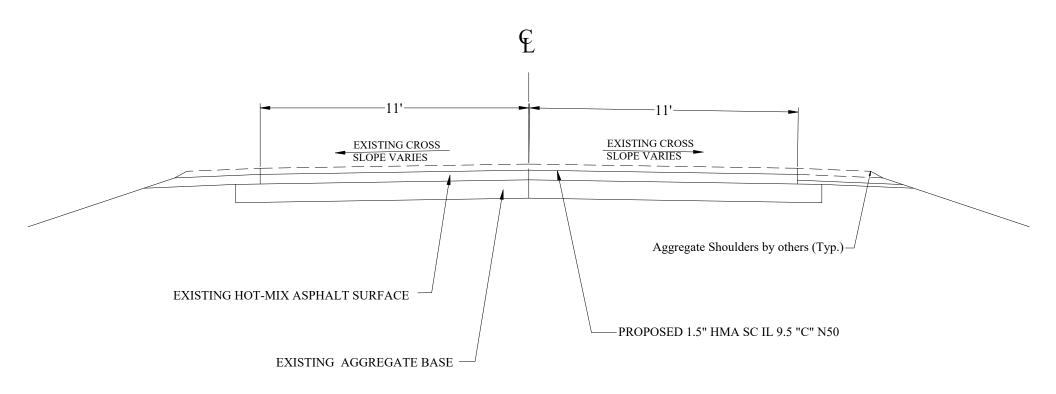
22' x 4' Each End

Polymerized Bituminous Materials (Tack Coat): 27,139 POUND

Rate = 0.72 lbs/SY

Hot-Mix Asphalt Surface Course	e, IL-9.5, Mi	x "C", N50:	3,214	TON
37,693 SQYD (Mainline) 1.5"	3,166	Ton		
135 SQYD (Driveways)	11	Ton		
405 SQYD (Field Entrances)	34	Ton		
30 SQYD (Side Road)	3	Ton		

TYPICAL CROSS SECTION TR 7 / DUTCH LN



Location:	TR 7 / Dutch Ln	Į.
Mixture Uses:		Surface Course
PG:		PG 58-28
Design Air Voids:		4.0 @ N50
Mixture Composition: (Gradation Mixture)		IL 9.5
Friction Aggregate:		Mixture C

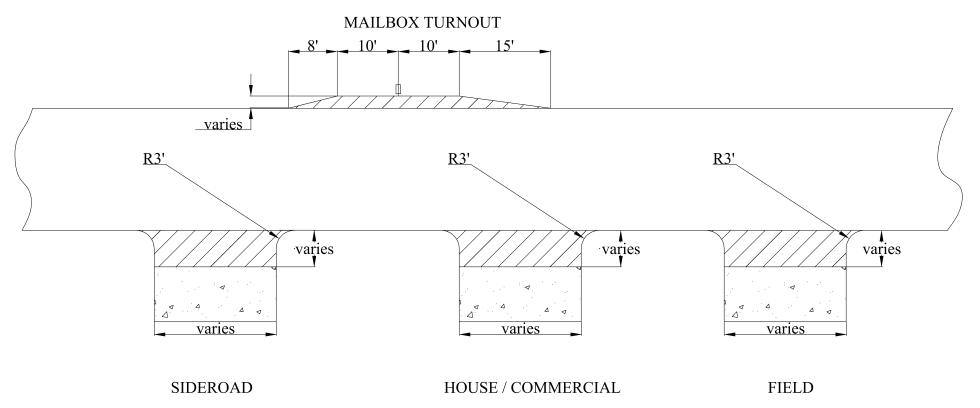
Section: 23-19000-01-GM (N-MFT)

Route: TR 7 / Dutch Ln.

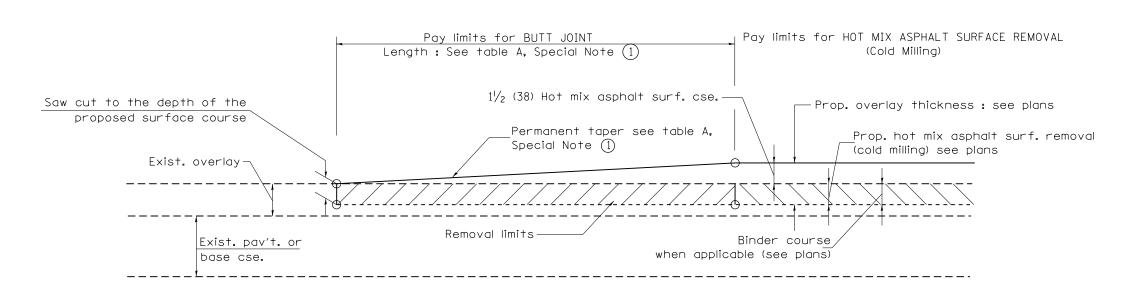
De-Mack Rd. westerly to N. Main St.

WASHINGTON R.D. SEC. 23-19000-01-GM (N-MFT)

STANDARD FOR HOT-MIX ASPHALT SURFACING AT SIDEROADS, ENTRANCES AND MAILBOXES



Notes: 1. Dimensions are approximate and may be adjusted in the field by the Engineer




CASE 1: WITH HOT MIX ASPHALT SURFACE REMOVAL (COLD MILLING)

TABLE A TAPER RATES

		MAINLINE INTERSTATES &	ALL
NUMBER		4-LANE EXPRESSWAYS	OTHERS
1	BUTT JOINT	1:480	1:240
	TAPER RATE		
2	TEMPORARY RAMP	1:80	1:40
	TAPER RATE		

GENERAL NOTES

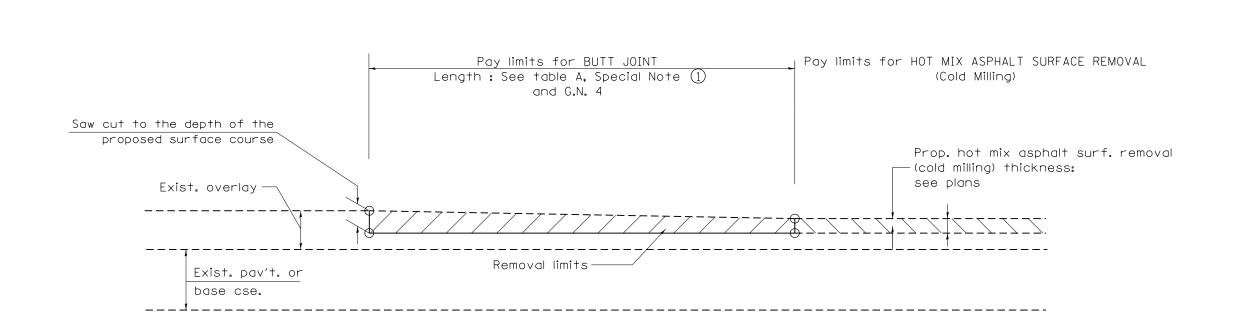
- 1. The work shall be done in accordance with Article 406.08 and the Special Provision for Butt Joints.
- 2. The pavement surface to be removed may be either bituminous or P.C. concrete. The work shall be performed in accordance with Article 440.04 and the Special Provisions for Butt Joints.
- 3. The saw cut joints shall be primed just prior to the placing of bituminous material. The work will be in accordance with the applicable portions of Article 406.05.
- 4. The length of butt joint is based on the taper rate times change in cold milling depth within the butt joint pay limits, unless otherwise indicated.
- 5. Temporary ramps are paid for separately and not included in the cost of the butt joints.



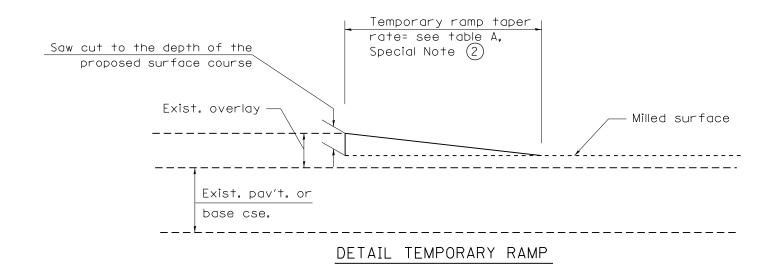
CASE 2 : NO HOT MIX ASPHALT SURFACE REMOVAL (COLD MILLING)

All dimensions are in inches (millimeters) unless otherwise noted.

01	1-01-97	RENUM. C-23.01, NEW REVISION BOX	T.P.	08-21-13 MAJOR MODIFICATIONS	R.D.				PTF	SECTION CO	JNTY TOTAL SHEET
04	4-01-97	CORRECTION TO DEPTH	J.A.	04-12-16 MINOR CORRECTIONS	R.D.	STATE OF ILLINOIS	BUTT JOINTS		IXIL.		SHEETS NO.
09	9-15-05	REVISED DESIGNER NOTE	M.M.A.	02-14-17 ADDED NOTE 5	R.D.	DEPARTMENT OF TRANSPORTATION		SHT. 1 OF 3		CON	TRACT NO.
10	0-16-06	REVISED TO 2007 SPEC.	M.A.	07-16-19 Wording and Spelling corrections	R.D.	Page 27	NOT TO SCALE	CADD STD. 406101-D4	FED. ROAD DIST.		




CASE 3: HOT MIX ASPHALT SURFACE REMOVAL (COLD MILLING) TIE-IN TO EXISTING BITUMINOUS TAPER



All dimensions are in inches (millimeters) unless otherwise noted.

						F.A. RTF.	SECTION	COUNTY	TOTAL SHEET
		STATE OF ILLINOIS		BUTT JOINTS					
		DEPARTMENT OF TRANSPORTATION			SHT. 2 OF 3			CONTRACT	NO.
		Page 28	NOT TO SCALE		CADD STD. 406101-D4	FED. ROAD DIST. NO. ILLINOIS FED. AID PROJECT			

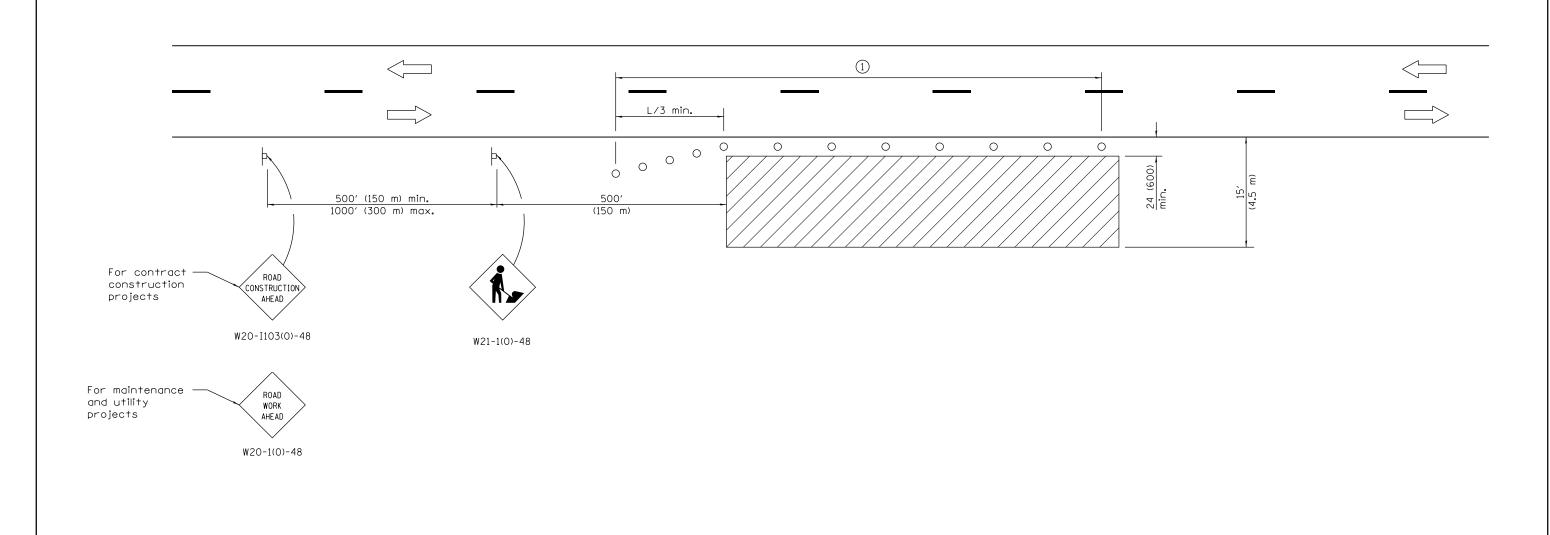


HOT MIX ASPHALT SURFACE REMOVAL (COLD MILLING)

TIE-IN TO EXISTING BITUMINOUS TAPER

All dimensions are in inches (millimeters) unless otherwise noted.

			ĮF R	A. SECTION	COUNTY	TOTAL SHEET SHEETS NO.
	STATE OF ILLINOIS	BUTT JOINTS	T T			
	DEPARTMENT OF TRANSPORTATION		SHT. 3 OF 3	'	CONTRACT	NO.
	Page 29	NOT TO SCALE	CADD STD. 406101-D4 F	ED. ROAD DIST. NO. ILLINOIS FEE	AID PROJECT	



TYPICAL APPLICATIONS

Utility operations
Culvert extensions
Side slope changes
Guardrail installation and maintenance
Delineator installation
Landscaping operations
Shoulder repair
Sign installation and maintenance

(1) When the work operation exceeds one hour, cones, drums or barricades shall be placed at 25′ (8 m) centers for L/3 distance, and at 50′ (15 m) centers through the remainder of the work area.

GENERAL NOTES

This Standard is used where any vehicles, equipment, workers or their activities will encroach in the area 15' (4.5 m) to 24 (600) from the edge of pavement.

Calculate L as follows:

SPEED LIMIT FORMULAS

English (Metric)

40 mph (70 km/h) or less:

L= WS

 $L = \frac{WS^2}{150}$

45 mph (80 km/h) or greater:

L=(W)(S) L=0.65(W)(S)

W = Width of offset

in feet (meters).

S = Normal posted speed mph (km/h).

All dimensions are in inches (millimeters) unless otherwise shown.

Illinois Department of Transpor	rtation
APPROVED January 1, 2014 Auntle Of Safety Engineering	1 200
APPROVED January 1, 2014 ENGINEER OF DESIGN AND ENVIRONMENT	4

World World

Work area

Sign

O Cone, drum or barricade

SYMBOLS

DATE REVISIONS

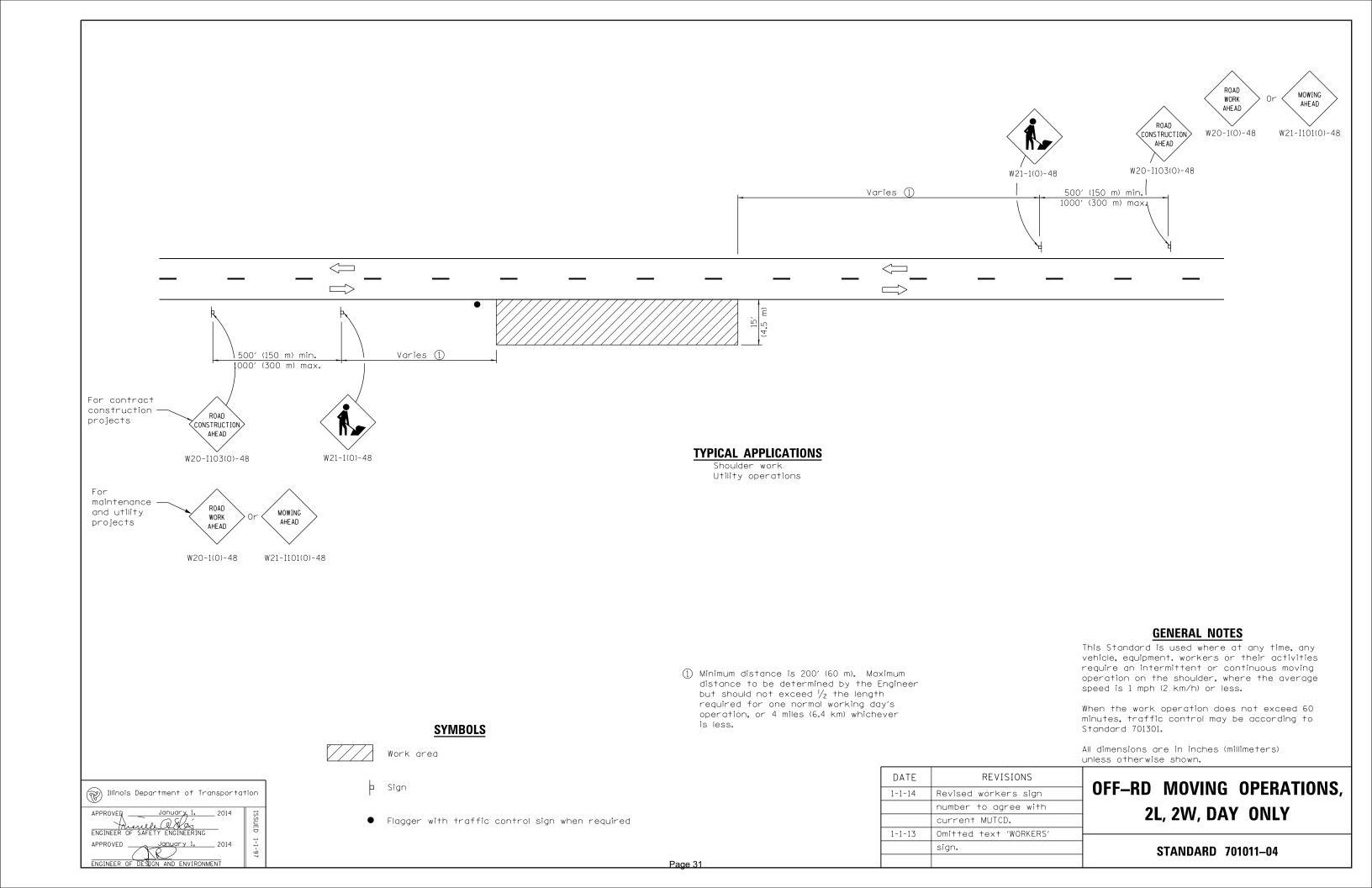
1-1-14 Revised workers sign
number to agree with
current MUTCD.

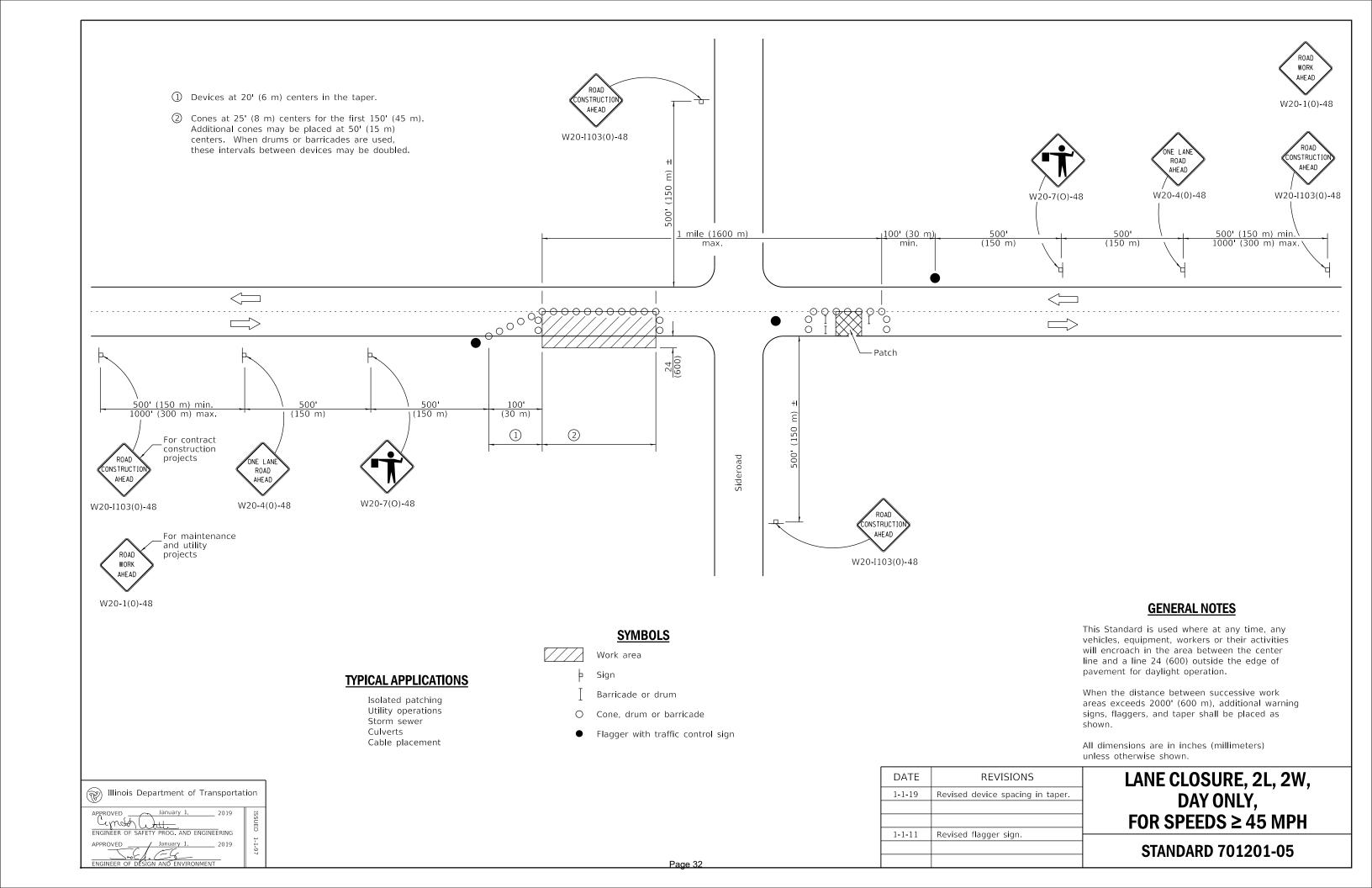
1-1-13 Omitted text 'WORKERS'
sign.

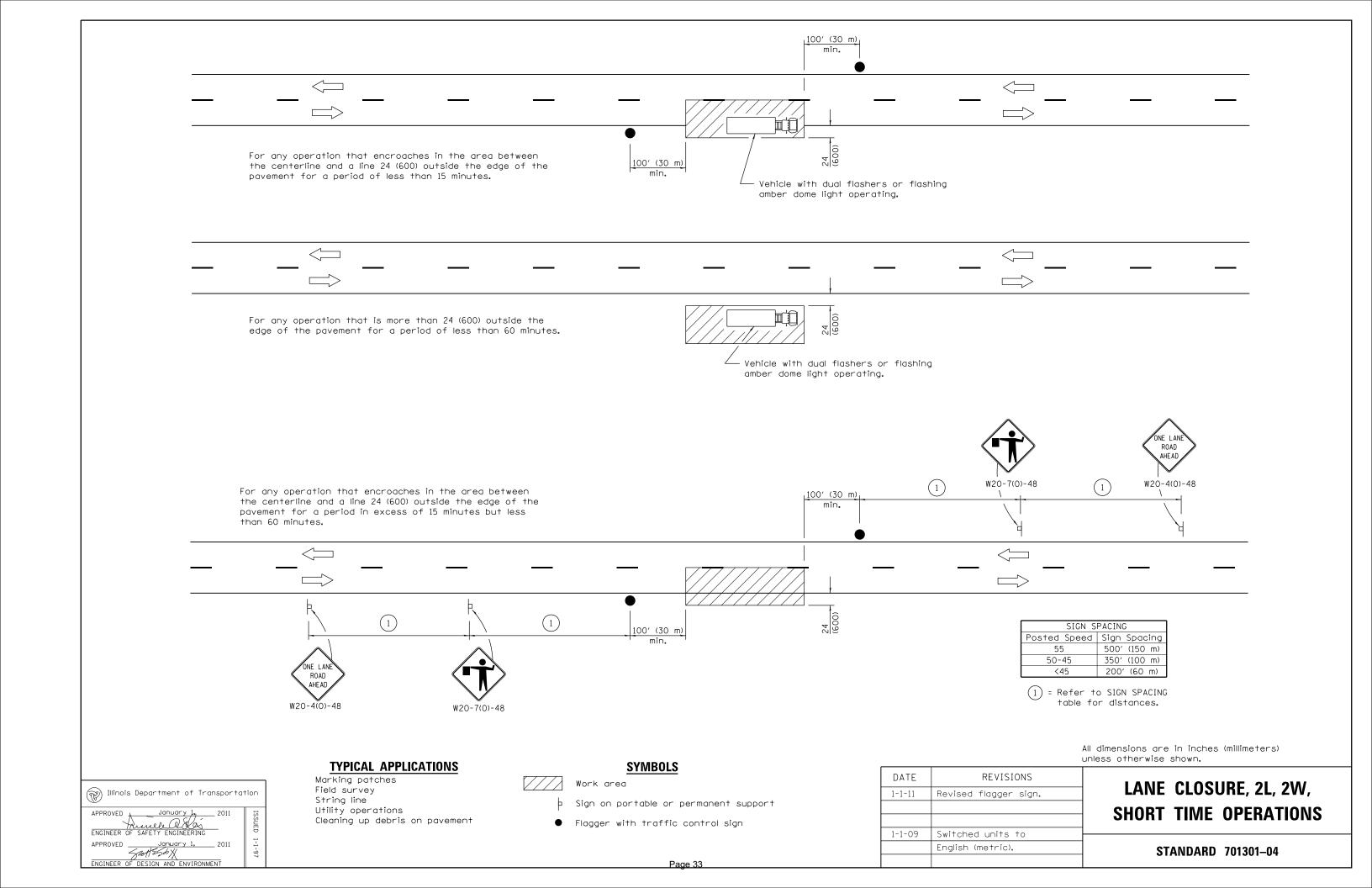
OFF-RD OPERATIONS, 2L, 2W, 15' (4.5 m) TO 24" (600 mm) FROM PAVEMENT EDGE

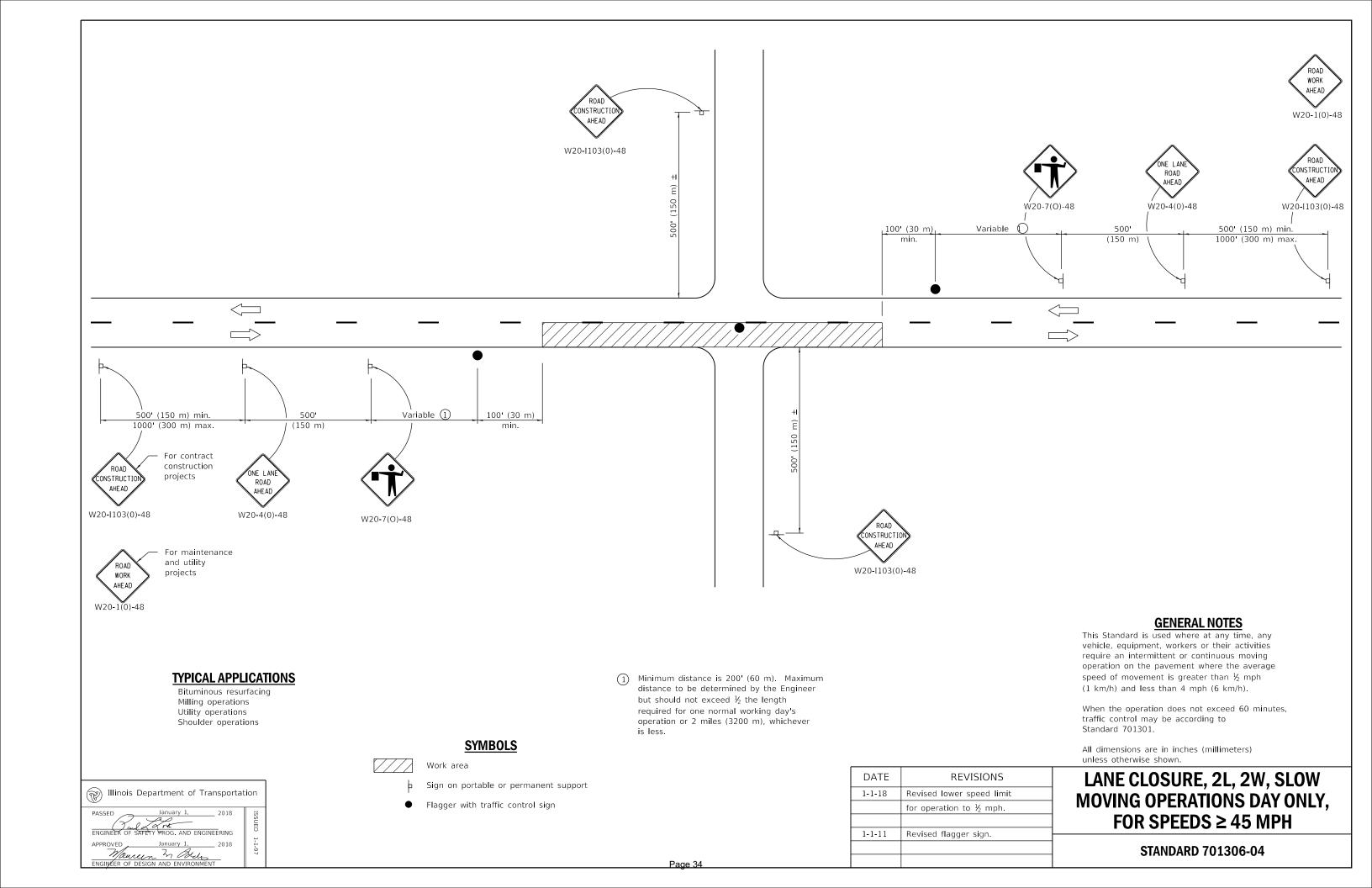
STANDARD 701006-05

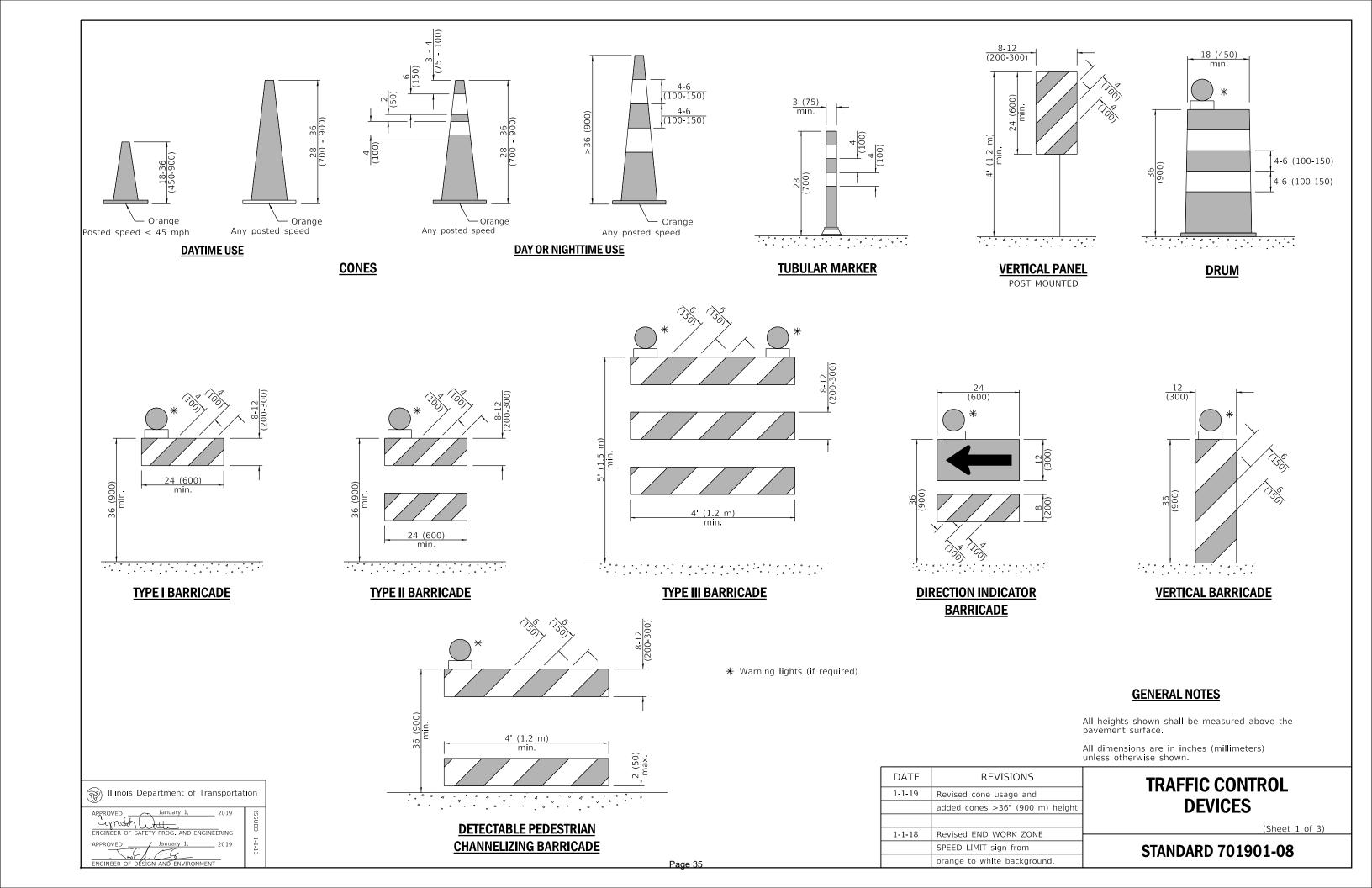
Page 30

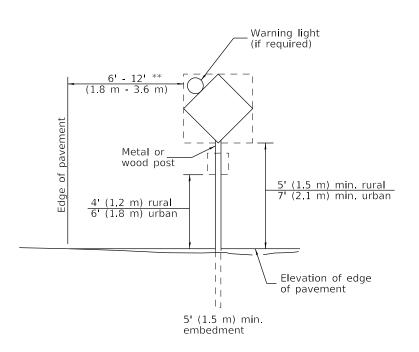






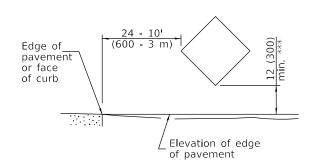






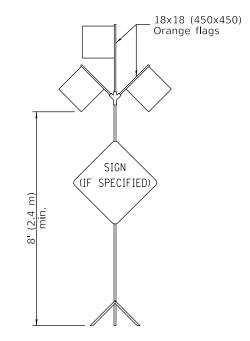
POST MOUNTED SIGNS

** When curb or paved shoulder are present this dimension shall be 24 (600) to the face of curb or 6' (1.8 m) to the outside edge of the paved shoulder.

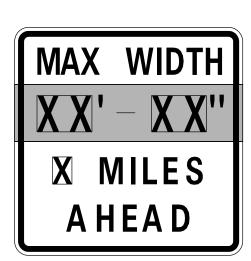


SIGNS ON TEMPORARY SUPPORTS

*** When work operations exceed four days, this dimension shall be 5' (1.5 m) min. If located behind other devices, the height shall be sufficient to be seen completely above the devices.



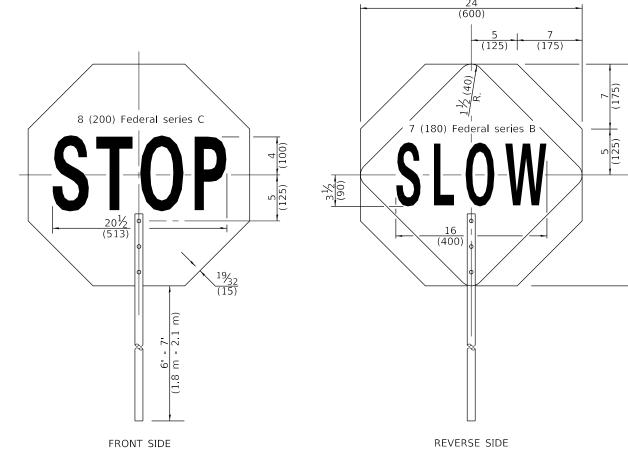
HIGH LEVEL WARNING DEVICE



W12-I103-4848

WIDTH RESTRICTION SIGN

XX'-XX" width and X miles are variable.



FLAGGER TRAFFIC CONTROL SIGN

ROAD CONSTRUCTION NEXT X MILES

END CONSTRUCTION

G20-I104(0)-6036

G20-I105(0)-6024

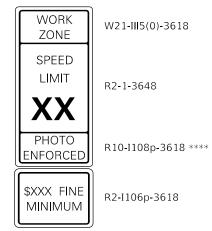
This signing is required for all projects 2 miles (3200 m) or more in length.

ROAD CONSTRUCTION NEXT X MILES sign shall be placed 500' (150 m) in advance of pro-

END CONSTRUCTION sign shall be erected at the end of the job unless another job is within 2 miles (3200 m).

Dual sign displays shall be utilized on multilane highways.

WORK LIMIT SIGNING



Sign assembly as shown on Standards or as allowed by District Operations.



This sign shall be used when the above sign assembly is used.

HIGHWAY CONSTRUCTION SPEED ZONE SIGNS

**** R10-I108p shall only be used along roadways under the juristiction of the State.

TRAFFIC CONTROL **DEVICES**

(Sheet 2 of 3)

STANDARD 701901-08

Illinois Department of Transportation APPROVED January 1. 2019 CYPT DESCRIPTION OF SAFETY PROG. AND ENGINEERING

